

w n W *** W II × 20





Proposition 30 added Article XIII, Section 36 and created in the state general fund an Education Protection Account (EPA) to receive and disburse revenues derived from the incremental increases in taxes imposed by Article XIII, Section 36.

A new, unique, required account code Resource, 1400, was created within the mandated California Educational Standardized Account Code Structure (SACS)




Proposition 30 requires that the use of Education

Proposition 30 requires that the use of Education Protection Account (EPA) funds be determined by the governing board at an open public meeting. Proposition 30 specifies that school districts may not use EPA funds for salaries fits of administrators any other administrative costs. California Department of Education (CDE) has interpreted that administrative costs as used in Proposition 30, means anything defined as administration in the

. Administrative costs include general administration, school administration, and instructional administration:







- Instruction
- Instructional Library
- Media and Technology
- Ancillary Services (Example Extra-
- Curricular, Sports)
- Community Services
- Plant Services (Facilities)



Sagrame Stroft III Havifineholdere Militaria





Sagrame stroft in the first of the sagrant of the s

× 20





Bowling Green Charter

Projected Revenu/Expenditures through: June 30, 2013 For Fund 01, Resource 1400 Education Protection Account

Description	Object Codes	Amount
AMOUNT AVAILABLE FOR THIS FISCAL YEAR		
Adjusted Beginning Fund Balance	9791-9795	0.00
Revenue Limit Sources	8010-8099	
Federal Revenue	8100-8299	0.00
Other State Revenue	8300-8599	797,017.00
Other Local Revenue	8600-8799	0.00
All Other Financing Sources and Contributions	8900-8999	0.00
Deferred Revenue	9650	0.00
TOTAL AVAILABLE		797,017.00





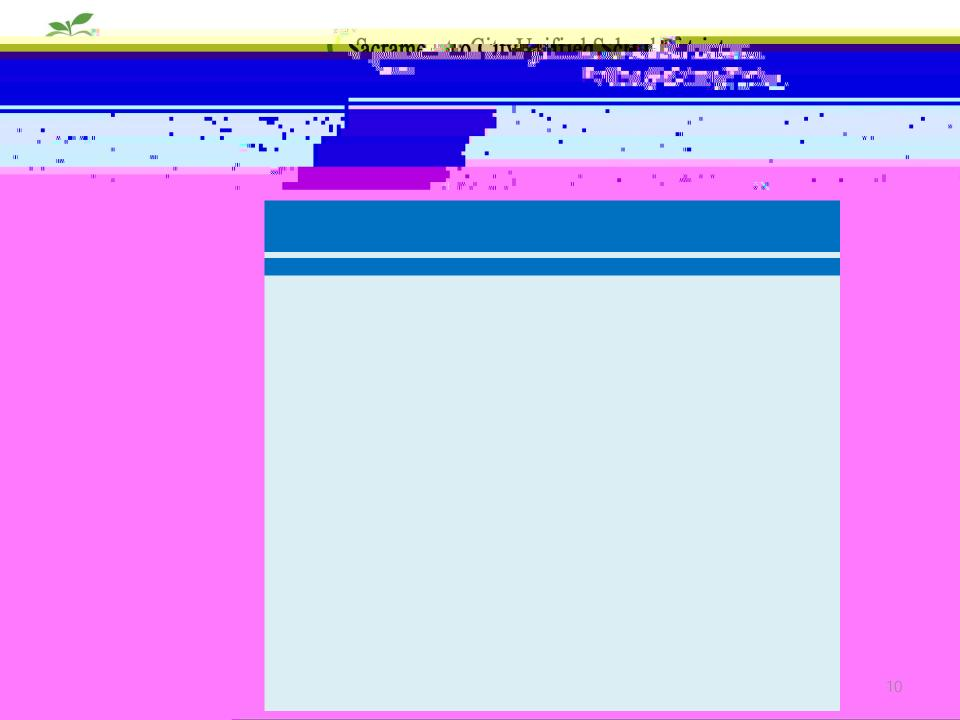
Bowling Green Charter

Projected Revenu/Expenditures through: June 30, 2013
For Fund 01, Resource 1400 Education Protection Account


Description	Object Codes	Amount
EXPENDITURES AND OTHER FINANCING USES		
(Functions 1000-9999)	Function Codes	
Instruction	1000-1999	797,017.00
Instruction-Related Services		
Instructional Supervision and Administration	2100-2150	0.00
Multidistrict SELPA	2200	0.00
Instructional Library, Media, and Technology	2420	0.00
Other Instructional Resources	2490-2495	0.00
School Administration	2700	0.00
Pupil Services		
Guidance and Counseling Services	3110	0.00
Psychological Services	3120	0.00
Attendance and Social Work Services	3130	0.00
Health Services	3140	0.00
Speech Pathology and Audiology Services	3150	0.00
Pupil Testing Services	3160	0.00
Pupil Transportation	3600	0.00
Food Services	3700	0.00
Other Pupil Services	3900	0.00
Ancillary Services	4000-4999	0.00
Community Services	5000-5999	0.00
Enterprise	6000-6999	0.00
General Administration	7000-7999	0.00
Plant Services	8000-8999	0.00
Other Outgo	9000-9999	0.00
TOTAL EXPENDITURES AND OTHER FINANCING US	797,017.00	
BALANCE (Total Available minus Total Expenditures a	0.00	



Sprame stroft in the first and the strong st







New Technology High
Projected Revenu/Expendity

Projected Revenu/Expenditures through: June 30, 2013
For Fund 01, Resource 1400 Education Protection Account

Description	Object Codes	Amount
EXPENDITURES AND OTHER FINANCING USES		
(Functions 1000-9999)	Function Codes	
Instruction	1000-1999	343,607.00
Instruction-Related Services		
Instructional Supervision and Administration	2100-2150	0.00
Multidistrict SELPA	2200	0.00
Instructional Library, Media, and Technology	2420	0.00
Other Instructional Resources	2490-2495	0.00
School Administration	2700	0.00
Pupil Services		
Guidance and Counseling Services	3110	0.00
Psychological Services	3120	0.00
Attendance and Social Work Services	3130	0.00
Health Services	3140	0.00
Speech Pathology and Audiology Services	3150	0.00
Pupil Testing Services	3160	0.00
Pupil Transportation	3600	0.00
Food Services	3700	0.00
Other Pupil Services	3900	0.00
Ancillary Services	4000-4999	0.00
Community Services	5000-5999	0.00
Enterprise	6000-6999	0.00
General Administration	7000-7999	0.00
Plant Services	8000-8999	0.00
Other Outgo	9000-9999	0.00
TOTAL EXPENDITURES AND OTHER FINANCING USES		343,607.00
BALANCE (Total Available minus Total Expenditures an	0.00	





Sacramento City Unified School District

Projected Revenu/Expenditures through: June 30, 2013

For Fund 01, Resource 1400 Education Protection Account

Description	Object Codes	Amount
AMOUNT AVAILABLE FOR THIS FISCAL YEAR		
Adjusted Beginning Fund Balance	9791-9795	0.00
Revenue Limit Sources	8010-8099	43,975,998.00
Federal Revenue	8100-8299	0.00
Other State Revenue	8300-8599	0.00
Other Local Revenue	8600-8799	0.00
All Other Financing Sources and Contributions	8900-8999	0.00
Deferred Revenue	9650	0.00
TOTAL AVAILABLE		43,975,998.00



Sorrame strong in the strong s

Sacramento City Unified School District
Projected Revenu/Expenditures through: June 30, 2013





